# • BURJ ROYALE •

# DOWNTOWN DUBAI

Floor Plans

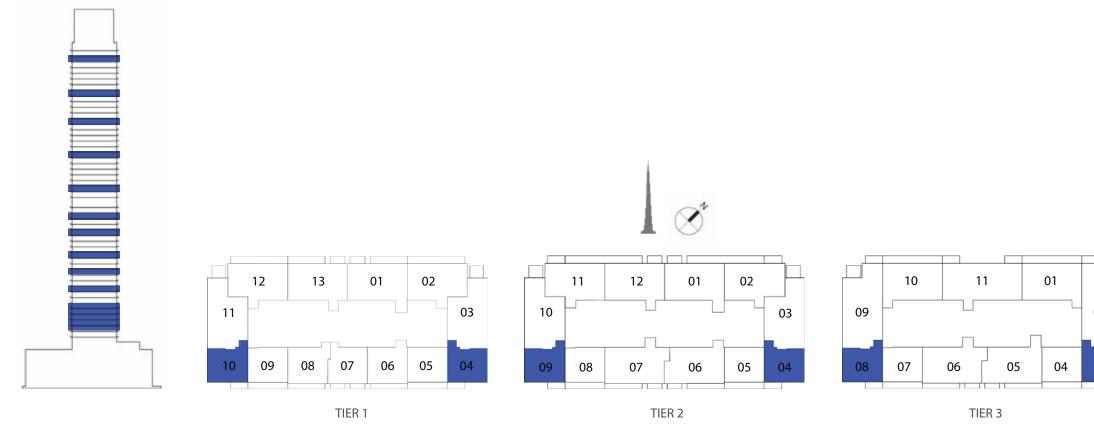




### 1 BEDROOM

#### UNIT TYPE A1 WITH TERRACE

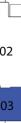
UNIT NUMBER	UNIT LOCATION	SUITE AREA	TERRACE AREA	UNIT AREA
TIER 1 - 04 & 10	02-06, 08 & 11	55.16 SQ.M 593.74 SQ.FT	4.13SQ.M 44.45 SQ.FT	59.29S Q.M 638.19 SQ.FT
TIER 2 - 04 & 09	14,18,23,27	55.16 SQ.M 593.74 SQ.FT	4.13 SQ.M 44.45 SQ.FT	59.29 SQ.M 638.19 SQ.FT
TIER 3 - 03 & 08	33,39,45,52	54.94 SQ.M 591.37 SQ.FT	4.39 SQ.M 47.25 SQ.FT	59.33 SQ.M 638.62 SQ.FT



FLOORPLAN 1. All dimensions are in imperial and metric, and measured from finish to finish excluding construction to lerances. 2. All materials, dimensions, and drawings are approximate only. 3. Information is subject to change without notice, at developer's absolute discretion. 4. Actual area may vary from the stated area. 5. Drawings not to scale. 6. All images used are for illustrative purposes only and do not represent the actual size, features, specifications, fittings, and furnishings. 7. The developer reserves the right to make revisions / alterations, at it's absolute discretion, without any liability whatsoever.



ENTRANCE

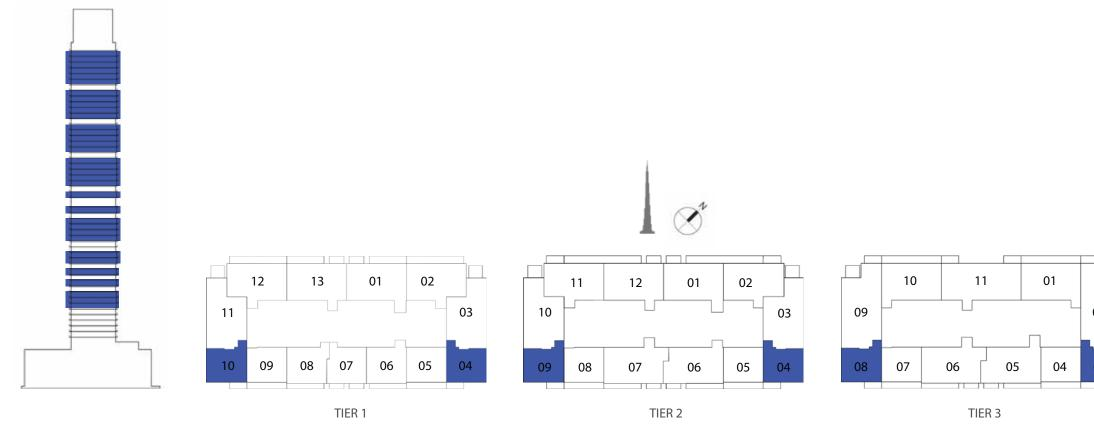




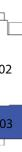
### 1 BEDROOM

#### UNIT TYPE A1 WITH BALCONY

UNIT NUMBER	UNIT LOCATION	SUITE AREA	BALCONY AREA	UNIT AREA
TIER 1 - 04 & 10	07,09,10,12,13	55.16 SQ.M 593.74 SQ.FT	3.68 SQ.M 39.61 SQ.FT	58.84 SQ.M 633.35 SQ.FT
TIER 2 - 04 & 09	15-17, 19-22, 24	55.16 SQ.M	3.68 SQ.M	58.84 SQ.M
	26 & 28-32	593.74 SQ.FT	39.61 SQ.FT	633.35 SQ.FT
TIER 3 - 03 & 08	34-38, 40-44	54.94 SQ.M	3.68 SQ.M	58.62 SQ.M
	46 & 51	591.37 SQ.FT	39.61 SQ.FT	630.98 SQ.FT





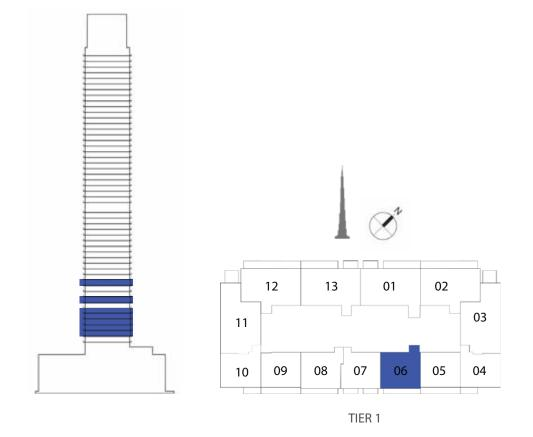


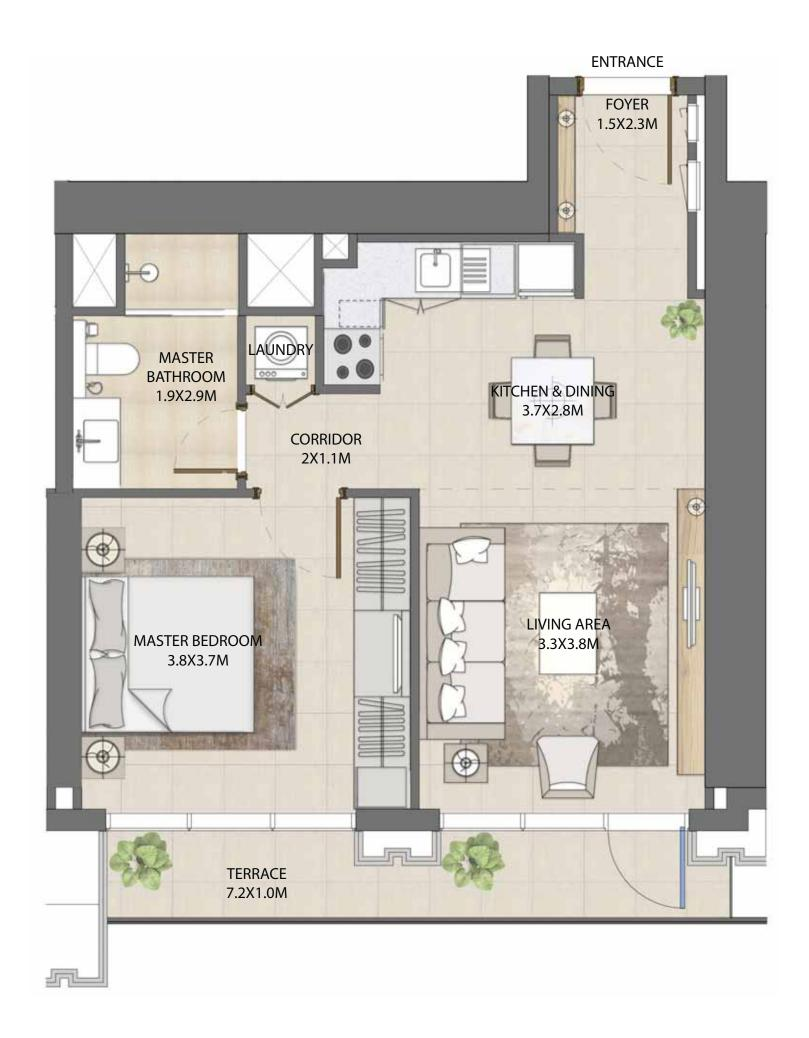


### 1 BEDROOM

#### UNIT TYPE A2 WITH TERRACE

UNIT NUMBER	UNIT LOCATION	SUITE AREA	TERRACE AREA	UNIT AREA
TIER 1 - 06	02-06, 08 & 11	56.26 SQ.M 605.58 SQ.FT	7.09 SQ.M 76.32 SQ.FT	63.35 SQ.M 681.90 SQ.FT



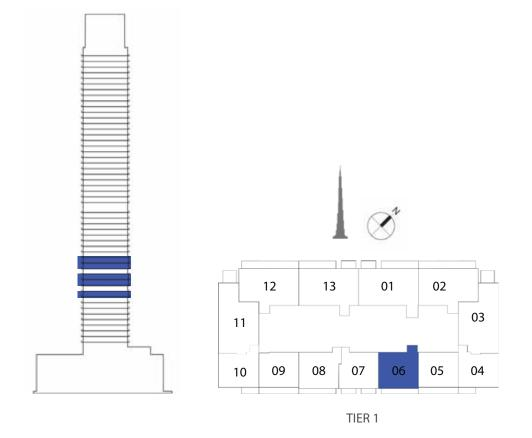


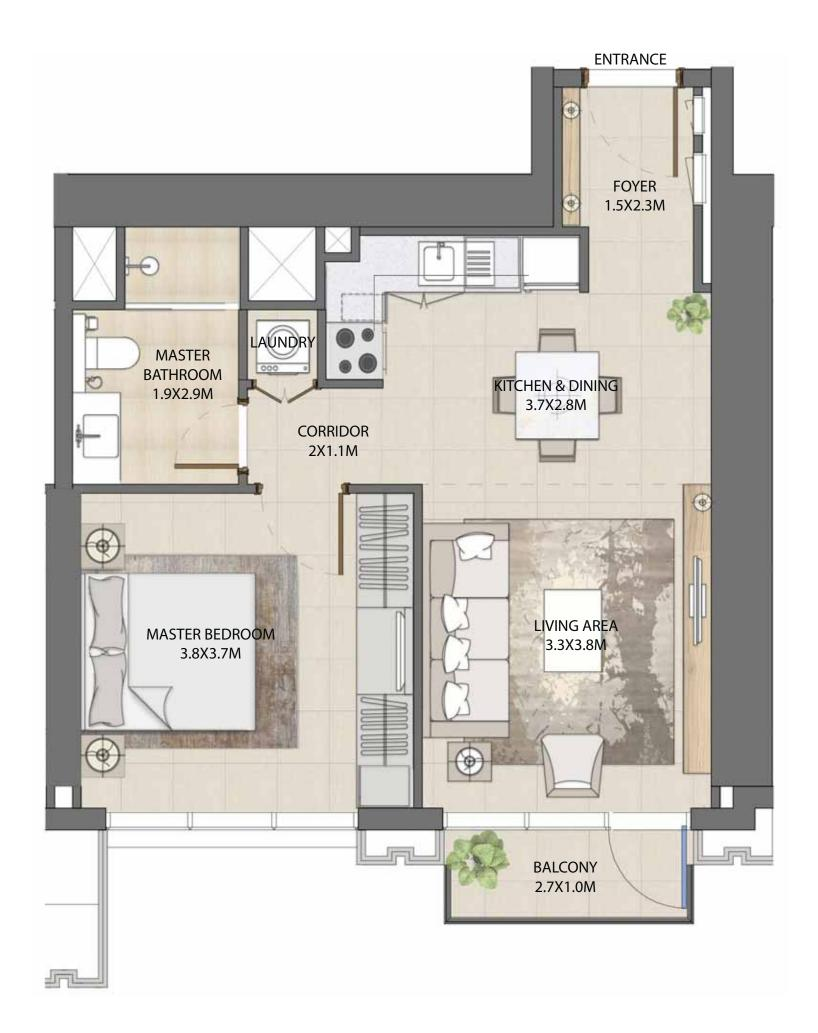


### 1 BEDROOM

#### UNIT TYPE A2 WITH BALCONY

UNIT NUMBER	UNIT LOCATION	SUITE AREA	TERRACE AREA	UNIT AREA
TIER 1 - 06	07,09,10,12,13	56.26 SQ.M 605.58 SQ.FT	2.86 SQ.M 30.78 SQ.FT	59.12 SQ.M 636.36 SQ.FT



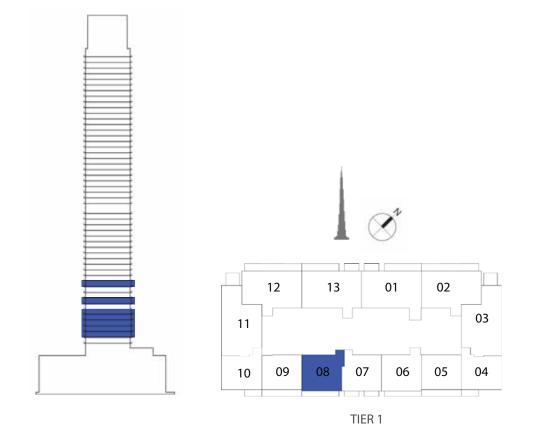




### 1 BEDROOM

#### UNIT TYPE B1 WITH TERRACE

UNIT NUMBER	UNIT LOCATION	SUITE AREA	TERRACE AREA	UNIT AREA
TIER 1 - 08	02-06, 08 & 11	55.74 SQ.M 599.98 SQ.FT	7.09 SQ.M 76.32 SQ.FT	62.83 SQ.M 676.30 SQ.FT



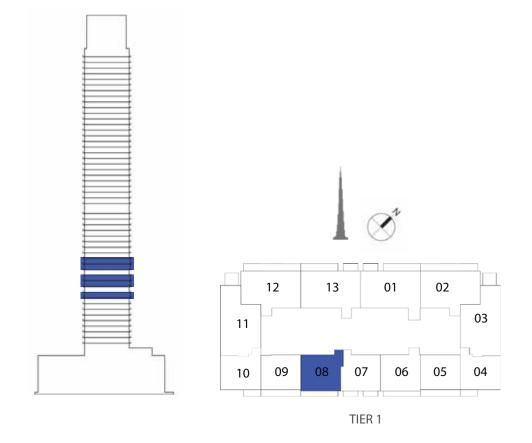




### 1 BEDROOM

#### UNIT TYPE B1 WITH BALCONY

UNIT NUMBER	UNIT LOCATION	SUITE AREA	BALCONY AREA	UNIT AREA
TIER 1 - 08	07,09,10,12,13	55.74 SQ.M 599.98 SQ.FT	2.86 SQ.M 30.78 SQ.FT	58.60 SQ.M 630.76 SQ.FT



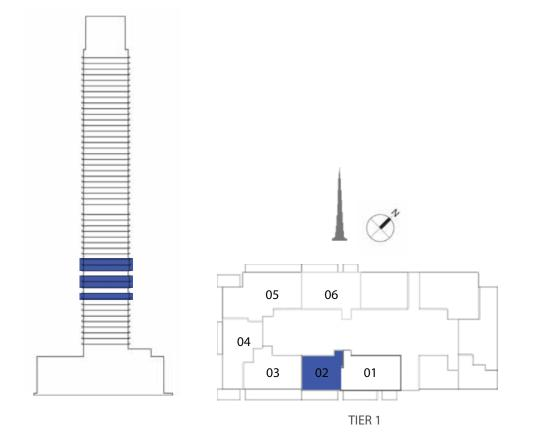




### 1 BEDROOM

#### UNIT TYPE B1 WITH GARDEN

UNIT NUMBER	UNIT LOCATION	SUITE AREA	BALCONY AREA	UNIT AREA
TIER 1 - 02	01	55.73 SQ.M 599.87 SQ.FT	17.92 SQ.M 192.89 SQ.FT	73.65 SQ.M 792.76 SQ.FT



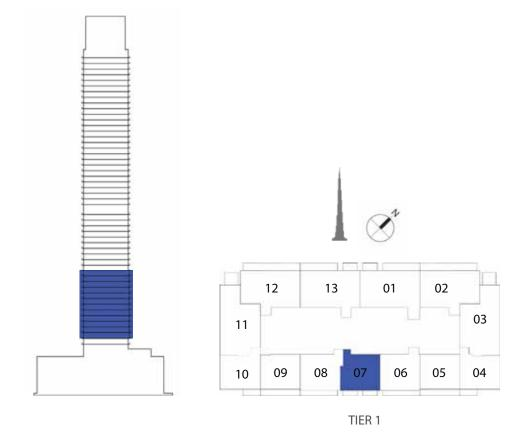


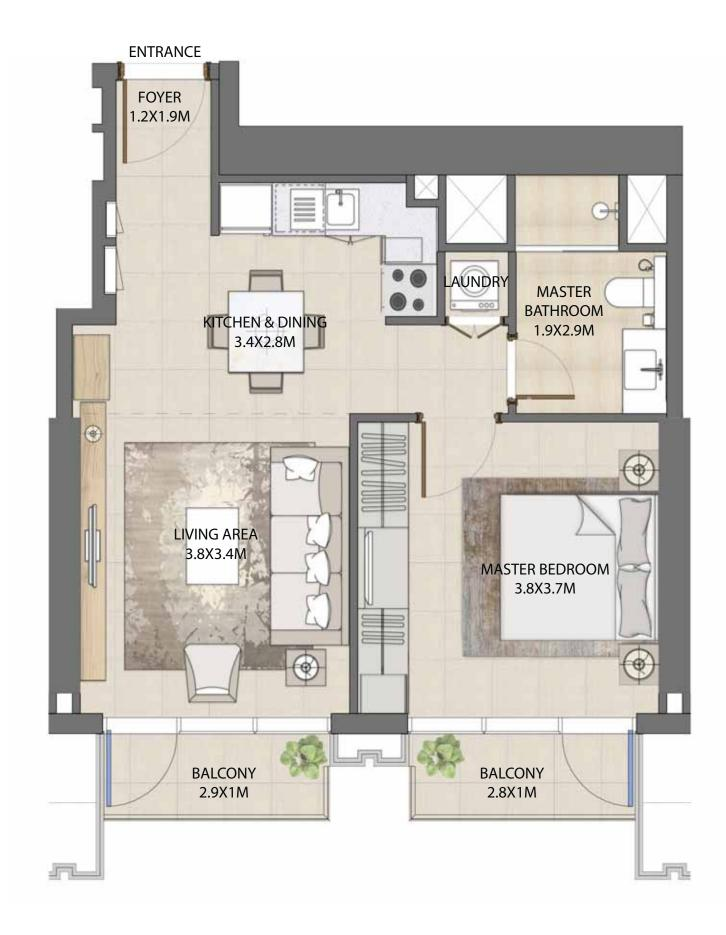


### 1 BEDROOM

#### UNIT TYPE B2 WITH BALCONY

UNIT NUMBER	UNIT LOCATION	SUITE AREA	TERRACE AREA	UNIT AREA
TIER 1 - 07	02-13	53.54 SQ.M 576.30 SQ.FT	5.94 SQ.M 63.94 SQ.FT	59.48 SQ.M 640.24 SQ.FT



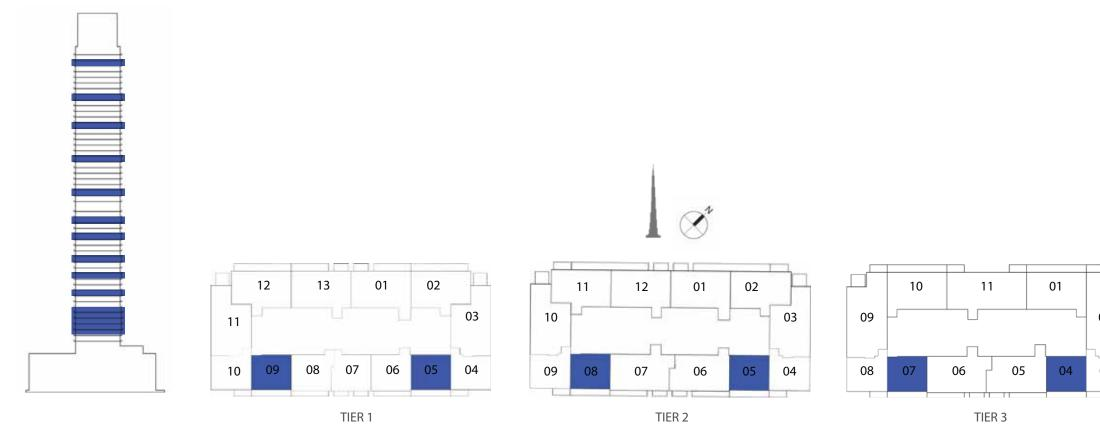


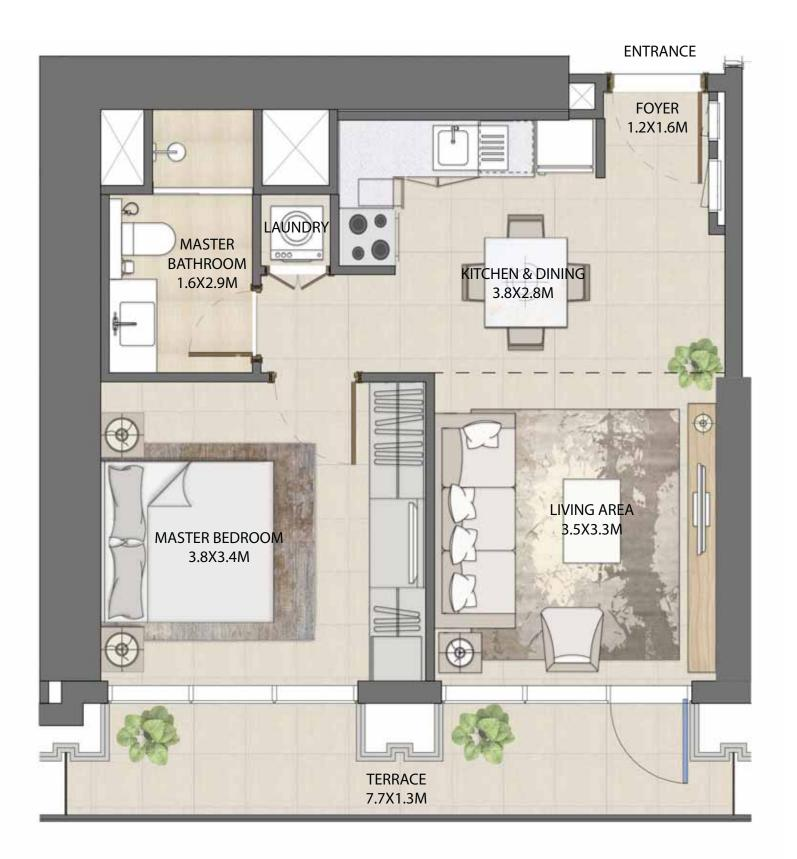


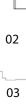
### 1 BEDROOM

#### UNIT TYPE B3 WITH TERRACE

UNIT NUMBER	UNIT LOCATION	SUITE AREA	TERRACE AREA	UNIT AREA
TIER 1 - 05 & 09	02-06, 08 & 11	50.49 SQ.M 543.47 SQ.FT	8.88 SQ.M 95.58 SQ.FT	59.37 SQ.M 639.05 SQ.FT
TIER 2 - 05 & 08	14,18,23,27	51.25 SQ.M 551.65 SQ.FT	8.88 SQ.M 95.58 SQ.FT	60.13 SQ.M 647.23 SQ.FT
TIER 3 - 04 & 07	33,39,45,52	51.50 SQ.M 554.34 SQ.FT	9.14 SQ.M 98.38 SQ.FT	60.64 SQ.M 652.72 SQ.FT





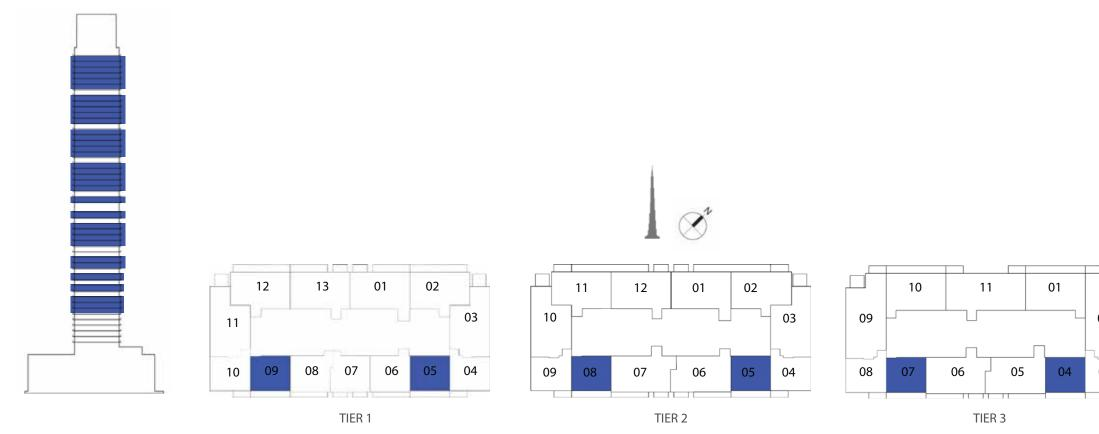




### 1 BEDROOM

#### UNIT TYPE B3 WITH BALCONY

UNIT NUMBER	UNIT LOCATION	SUITE AREA	BALCONY AREA	UNIT AREA
TIER 1 - 05 & 09	07,09,10,12,13	50.49 SQ.M 543.47 SQ.FT	3.55 SQ.M 38.21 SQ.FT	54.04 SQ.M 581.68 SQ.FT
TIER 2 - 05 & 08	15-17, 19-22, 24	51.25 SQ.M	3.55 SQ.M	54.80 SQ.M
	26 & 28-32	551.65 SQ.FT	38.21 SQ.FT	589.86 SQ.FT
TIER 3 - 04 & 07	34-38, 40-44	51.50 SQ.M	3.55 SQ.M	55.05 SQ.M
	46 & 51	554.34 SQ.FT	38.21 SQ.FT	592.55 SQ.FT





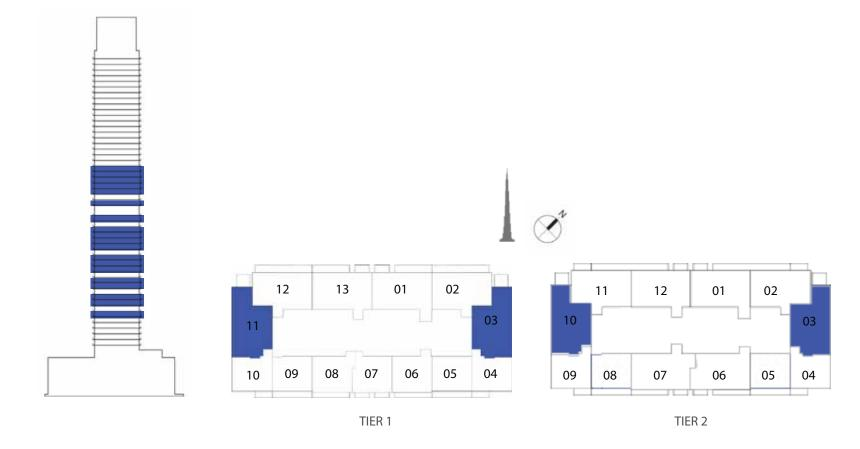




### 2 BEDROOM

#### UNIT TYPE A WITH BALCONY

UNIT NUMBER	UNIT LOCATION	SUITE AREA	BALCONY AREA	UNIT AREA
TIER 1 - 03 & 11	02-13	89.62 SQ.M 964.66 SQ.FT	6.86 SQ.M 73.84 SQ.FT	96.48 SQ.M 1,038.50 SQ.FT
TIER 2 - 03 & 10	14-24 & 26- 32	89.62 SQ.M 964.66 SQ.FT	6.86 SQ.M 73.84 SQ.FT	96.48 SQ.M 1,038.50 SQ.FT



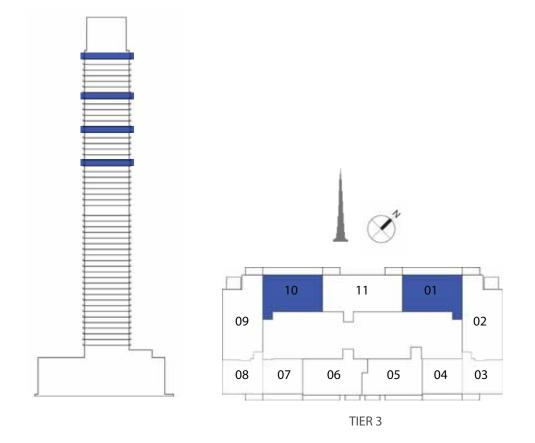


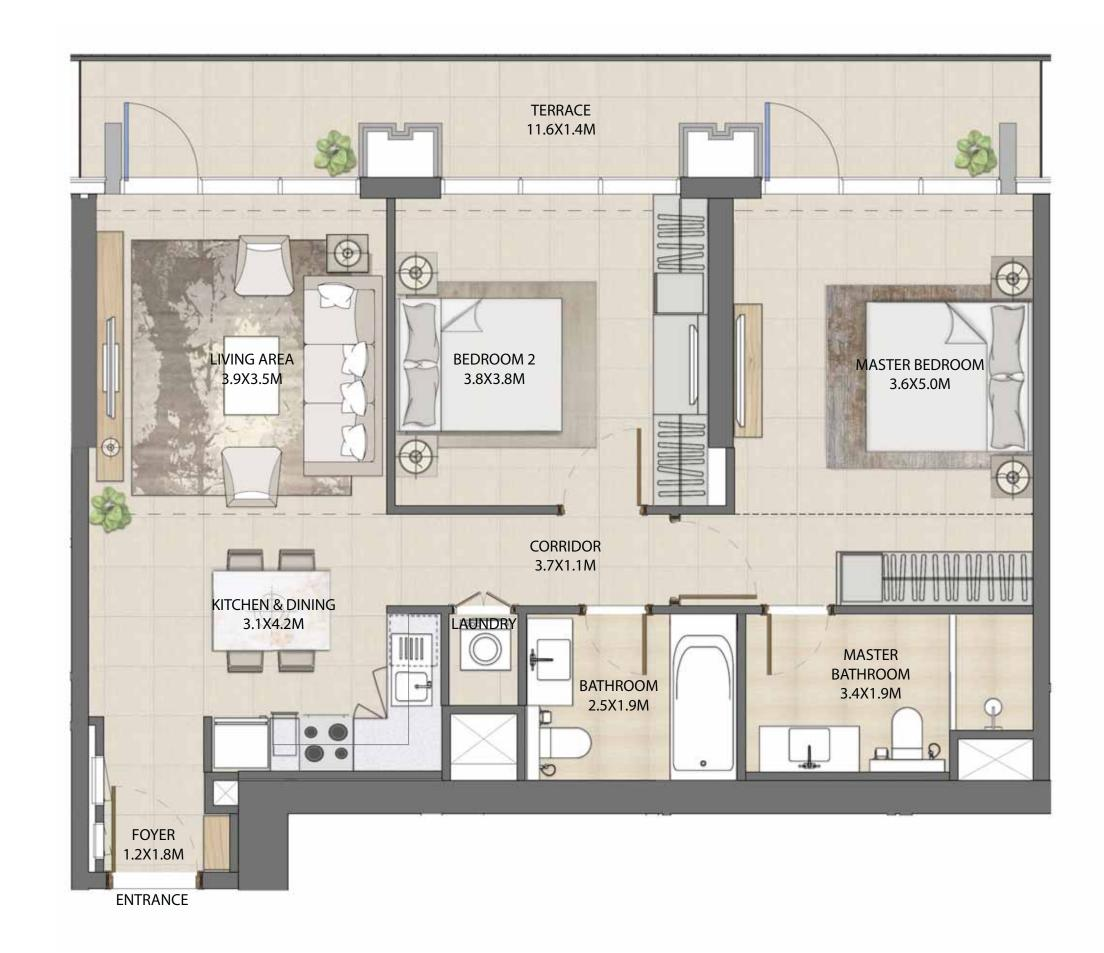


### 2 BEDROOM

#### UNIT TYPE B1 WITH TERRACE

UNIT NUMBER	UNIT LOCATION	SUITE AREA	TERRACE AREA	UNIT AREA
TIER 3 - 01 & 10	33,39,45,52	85.71 SQ.M 922.57 SQ.FT	15.58 SQ.M 167.70 SQ.FT	101.29 SQ.M 1,090.27 SQ.FT



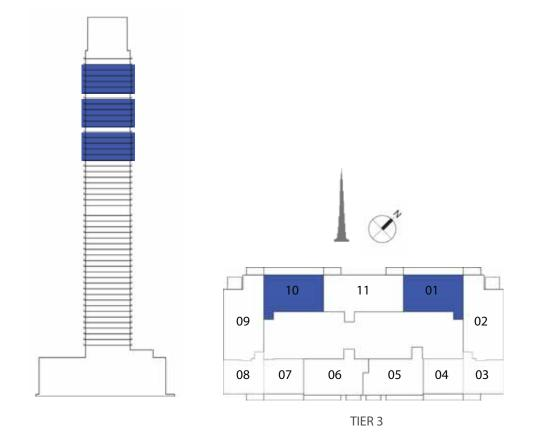




### 2 BEDROOM

#### UNIT TYPE B1 WITH BALCONY

UNIT NUMBER	UNIT LOCATION	SUITE AREA	BALCONY AREA	UNIT AREA
TIER 3 - 01 & 10	34-38, 40-44	85.71 SQ.M	3.96 SQ.M	89.67 SQ.M
	46-51	922.57 SQ.FT	42.63 SQ.FT	965.20 SQ.FT



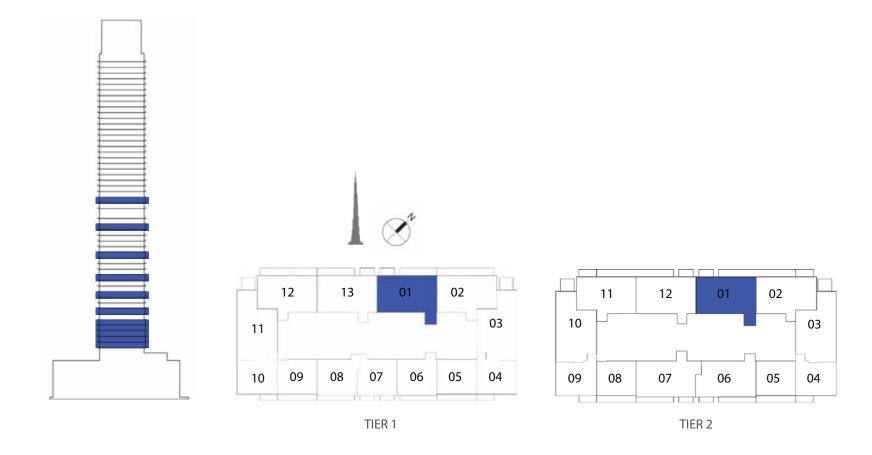




### 2 BEDROOM

#### UNIT TYPE B2 WITH TERRACE

UNIT NUMBER	UNIT LOCATION	SUITE AREA	TERRACE AREA	UNIT AREA
TIER 1 - 01	02-06, 08 & 11	86.26 SQ.M 928.49 SQ.FT	13.76 SQ.M 148.11 SQ.FT	100.02 SQ.M 1,076.60 SQ.FT
TIER 2 - 01	14,18,23,27	86.28 SQ.M 928.71 SQ.FT	13.76 SQ.M 148.11 SQ.FT	100.04 SQ.M 1,076.82 SQ.FT



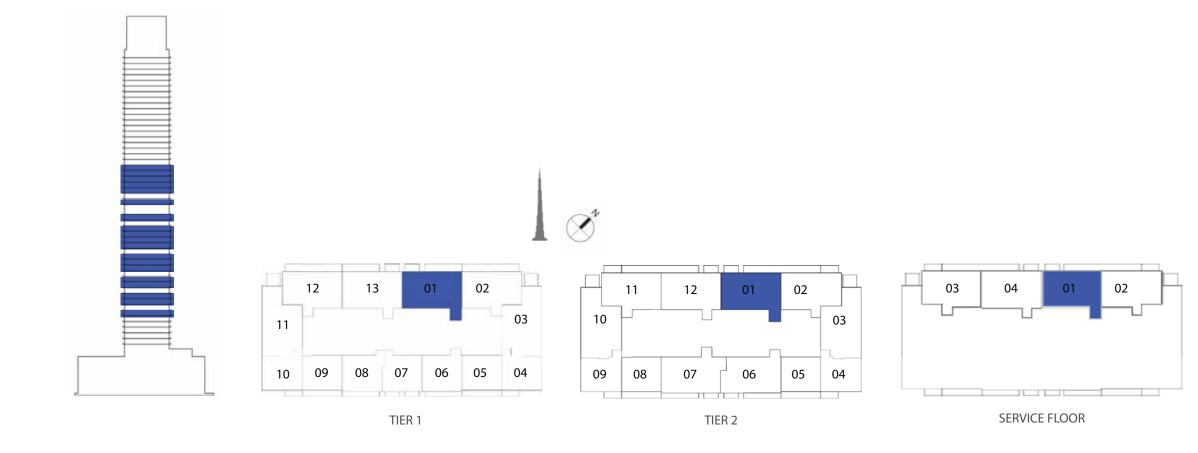




#### 2 BEDROOM

#### UNIT TYPE B2 WITH BALCONY

UNIT NUMBER	UNIT LOCATION	SUITE AREA	BALCONY AREA	UNIT AREA
TIER 1 - 01	07,09,10,12,13	86.26 SQ.M 928.49 SQ.FT	8.07 SQ.M 86.86 SQ.FT	94.33 SQ.M 1,015.35 SQ.FT
TIER 2 - 01	15-17, 19-22, 24, 25, 26 28-32	86.28 SQ.M 928.71 SQ.FT	8.07 SQ.M 86.86 SQ.FT	94.35 SQ.M 1,015.57 SQ.FT



FLOORPLAN 1. All dimensions are in imperial and metric, and measured from finish to finish excluding construction to lerances. 2. All materials, dimensions, and drawings are approximate only. 3. Information is subject to change without notice, at developer's absolute discretion. 4. Actual area may vary from the stated area. 5. Drawings not to scale. 6. All images used are for illustrative purposes only and do not represent the actual size, features, specifications, fittings, and furnishings. 7. The developer reserves the right to make revisions / alterations, at it's absolute discretion, without any liability whatsoever.



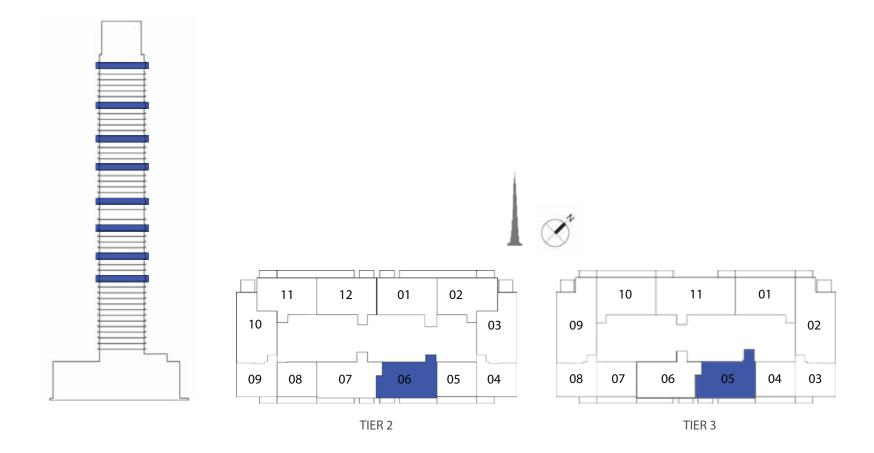
ENTRANCE



#### 2 BEDROOM

#### UNIT TYPE C WITH TERRACE

UNIT NUMBER	UNIT LOCATION	SUITE AREA	TERRACE AREA	UNIT AREA
TIER 2 - 06	14,18,23,27	82.68 SQ.M 889.96 SQ.FT	10.06 SQ.M 108.28 SQ.FT	92.74 SQ.M 998.24 SQ.FT
TIER 3 - 05	33,39,45,52	83.14 SQ.M 894.91 SQ.FT	10.36 SQ.M 111.51 SQ.FT	93.5 SQ.M 1,006.42 SQ.FT



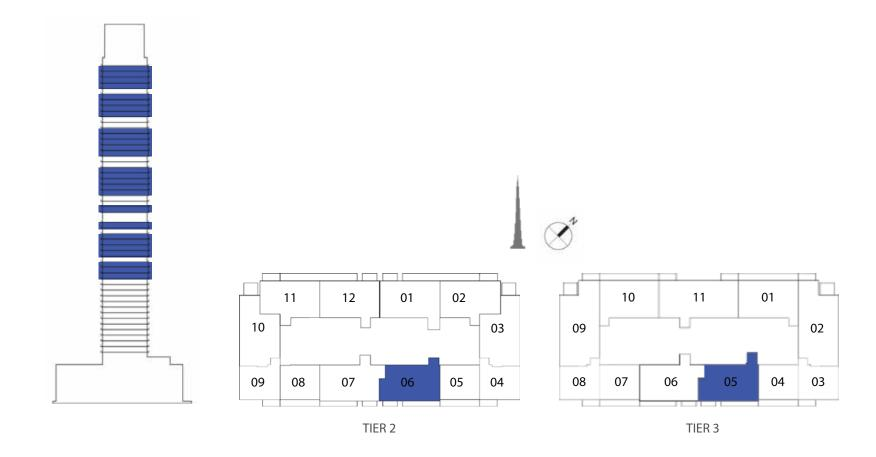




#### 2 BEDROOM

#### UNIT TYPE C WITH BALCONY

UNIT NUMBER	UNIT LOCATION	SUITE AREA	BALCONY AREA	UNIT AREA
TIER 2 - 06	15-17, 19-22, 24 26 & 28-32	82.68 SQ.M 889.96 SQ.FT	5.83 SQ.M 62.75 SQ.FT	88.51 SQ.M 952.71 SQ.FT
TIER 3 - 05	34-38, 40-44 & 46-51	83.14 SQ.M 894.91 SQ.FT	5.83 SQ.M 62.75 SQ.FT	88.97 SQ.M 957.66 SQ.FT



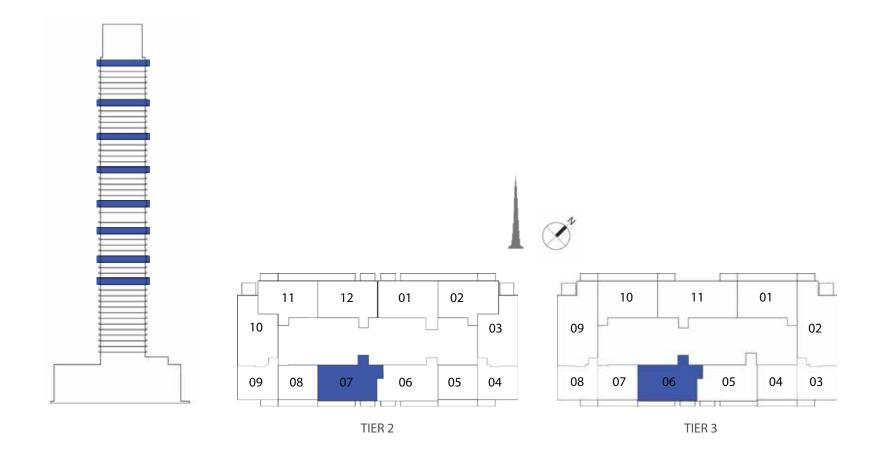


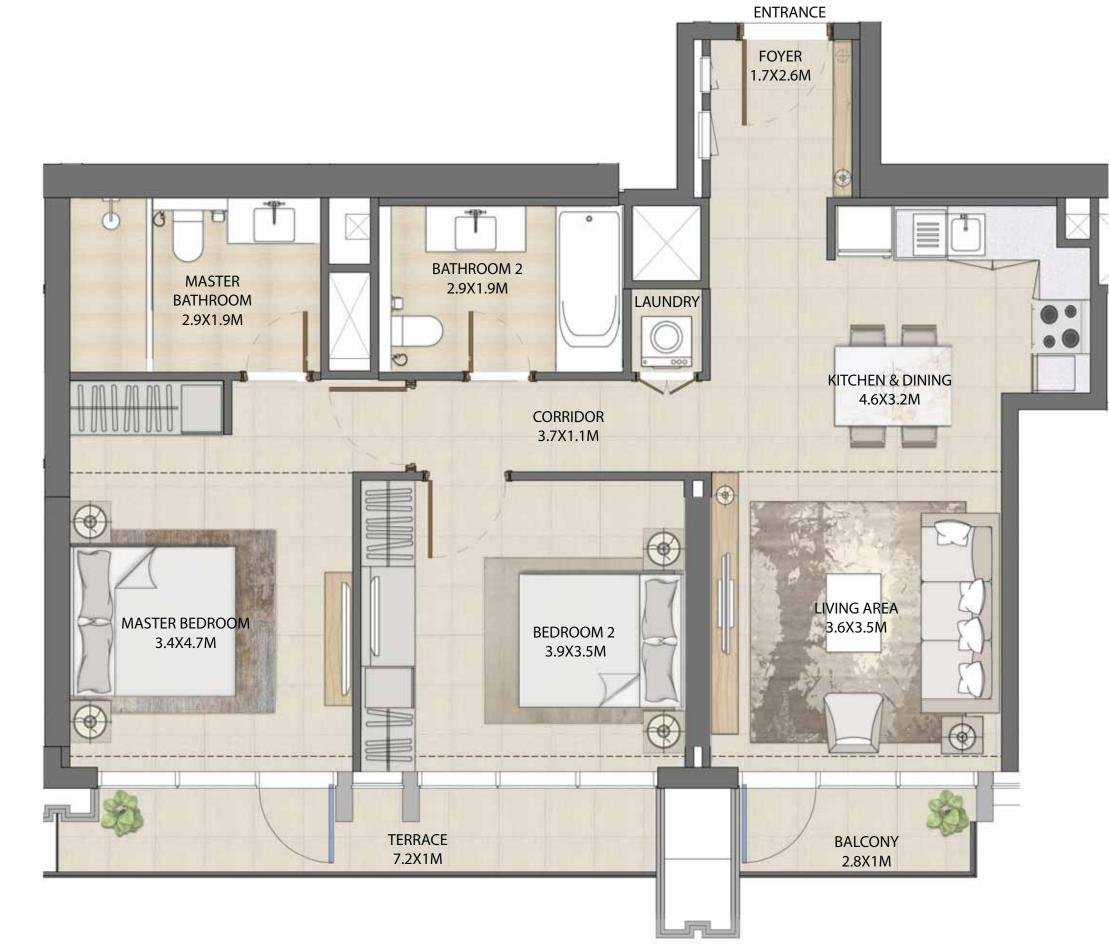


#### 2 BEDROOM

#### UNIT TYPE D WITH TERRACE

UNIT NUMBER	UNIT LOCATION	SUITE AREA	TERRACE AREA	UNIT AREA
TIER 2 - 07	14,18,23,27	86.63 SQ.M 932.48 SQ.FT	10.06 SQ.M 108.28 SQ.FT	96.69 SQ.M 1,040.76 SQ.FT
TIER 3 - 06	33,39,45,52	87.19 SQ.M 938.51 SQ.FT	10.36 SQ.M 111.51 SQ.FT	97.55 SQ.M 1,050.02 SQ.FT





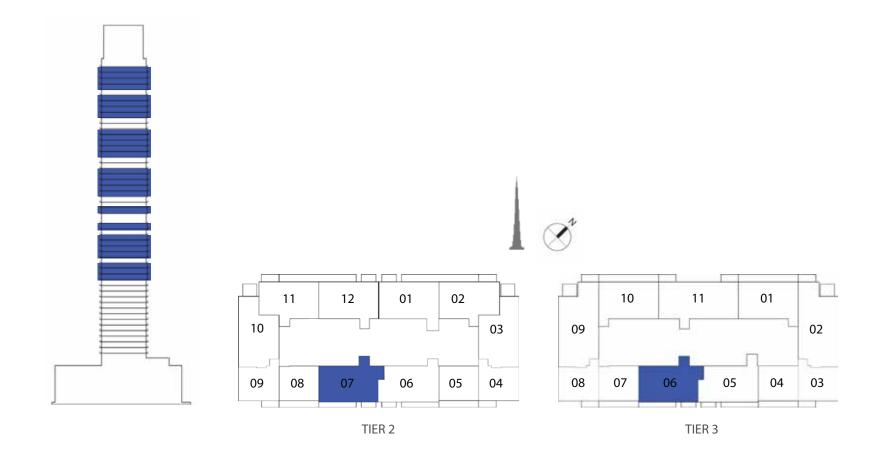


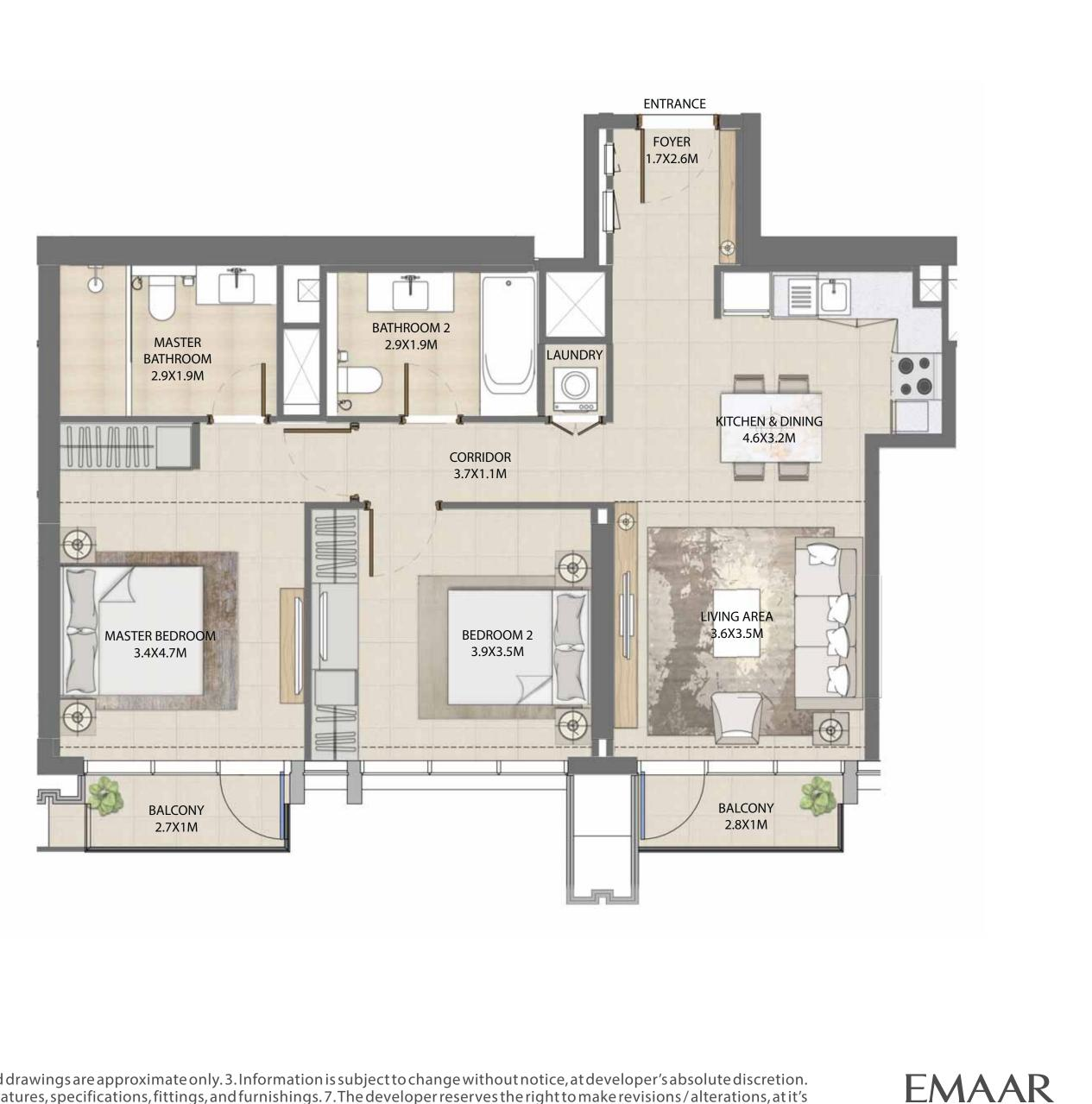


#### 2 BEDROOM

#### UNIT TYPE D WITH BALCONY

UNIT NUMBER	UNIT LOCATION	SUITE AREA	BALCONY AREA	UNIT AREA
TIER 2 - 07	15-17, 19-22, 24 26 & 28-32	86.63 SQ.M 932.48 SQ.FT	5.83 SQ.M 62.75 SQ.FT	92.46 SQ.M 995.23 SQ.FT
TIER 3 - 06	34-38, 40-44 & 46-51	87.19 SQ.M 938.51 SQ.FT	5.83 SQ.M 62.75 SQ.FT	93.02 SQ.M 1,001.26 SQ.FT

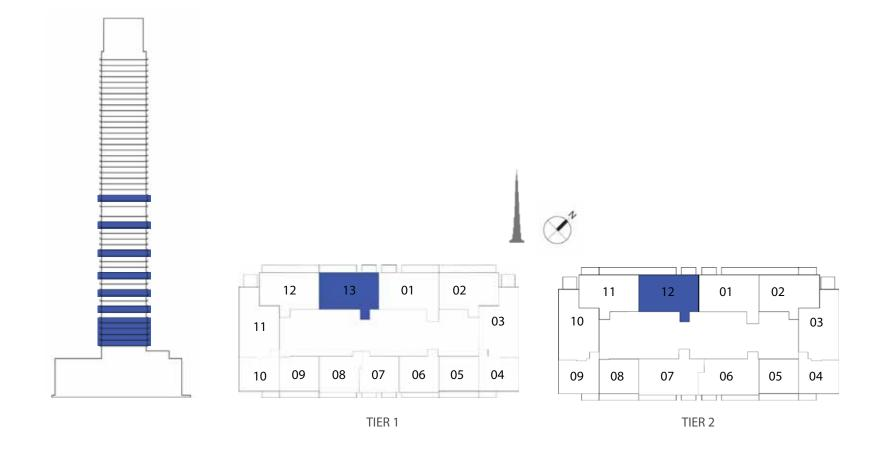




#### 2 BEDROOM

#### UNIT TYPE E WITH TERRACE

UNIT NUMBER	UNIT LOCATION	SUITE AREA	TERRACE AREA	UNIT AREA
TIER 1 - 13	02-06, 08 & 11	86.33 SQ.M 929.25 SQ.FT	13.76 SQ.M 148.11 SQ.FT	100.09 SQ.M 1,077.36 SQ.FT
TIER 2 - 12	14,18,23,27	86.42 SQ.M 930.22 SQ.FT	13.76 SQ.M 148.11 SQ.FT	100.18 SQ.M 1,078.33 SQ.FT



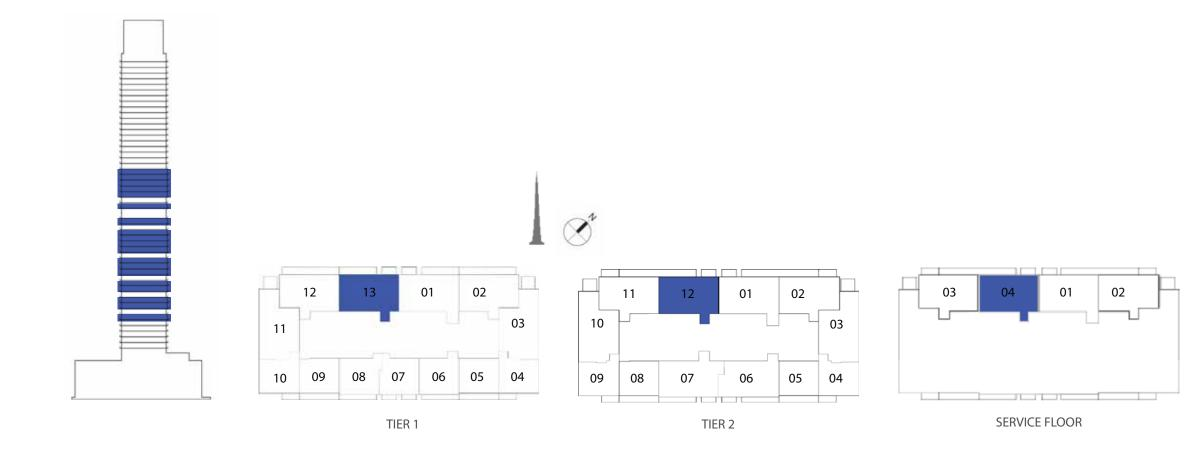




#### 2 BEDROOM

#### UNIT TYPE E WITH BALCONY

UNIT NUMBER	UNIT LOCATION	SUITE AREA	BALCONY AREA	UNIT AREA
TIER 1 - 13	07,09,10,12,13	86.33 SQ.M 929.25 SQ.FT	8.07 SQ.M 86.86 SQ.FT	94.40 SQ.M 1,016.11 SQ.FT
TIER 2 - 12	15-17, 19-22, 24, 26 & 28-32	86.42 SQ.M 930.22 SQ.FT	8.07 SQ.M 86.86 SQ.FT	94.49 SQ.M 1,017.08 SQ.FT
SERVICE FLOOR - 04	25	86.42 SQ.M 930.22 SQ.FT	8.07 SQ.M 86.86 SQ.FT	94.49 SQ.M 1,017.08 SQ.FT



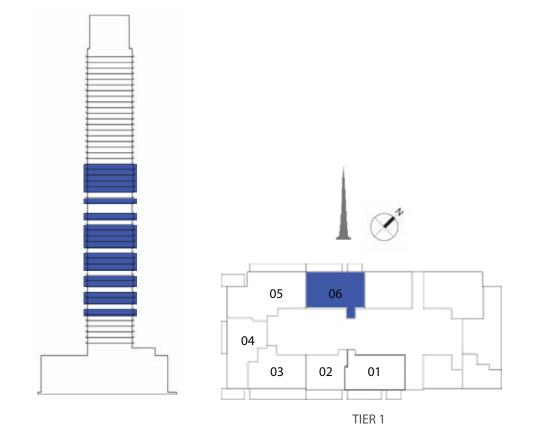




### 2 BEDROOM

#### UNIT TYPE E WITH GARDEN

UNIT NUMBER	UNIT LOCATION	SUITE AREA	GARDEN AREA	UNIT AREA
TIER 1 - 06	01	86.33 SQ.M 929.25 SQ.FT	16.66 SQ.M 179.33 SQ.FT	102.99 SQ.M 1,108.58 SQ.FT



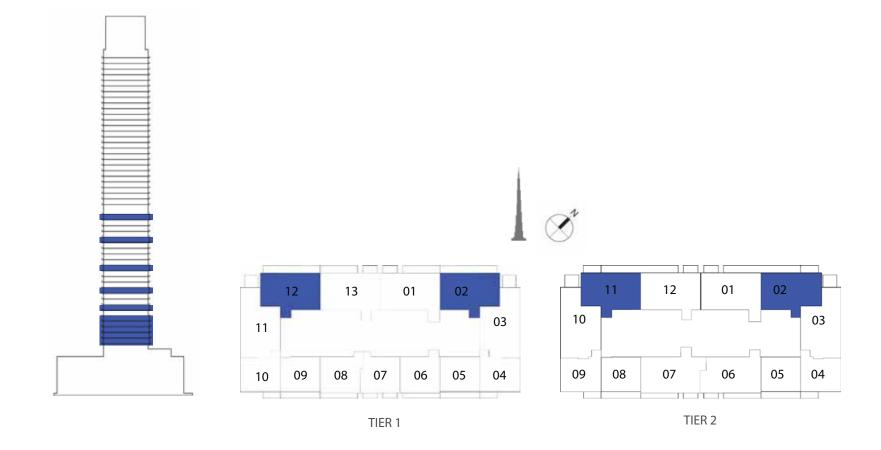




#### 2 BEDROOM

#### UNIT TYPE F WITH TERRACE

UNIT NUMBER	UNIT LOCATION	SUITE AREA	TERRACE AREA	UNIT AREA
TIER 1 - 02,12	02-06, 08 & 11	82.03 SQ.M 882.96 SQ.FT	14.67 SQ.M 157.91 SQ.FT	96.70 SQ.M 1,040.87 SQ.FT
TIER 2 - 02,11	14,18,23,27	82.64 SQ.M 889.53 SQ.FT	14.67 SQ.M 157.91 SQ.FT	97.31 SQ.M 1,047.44 SQ.FT



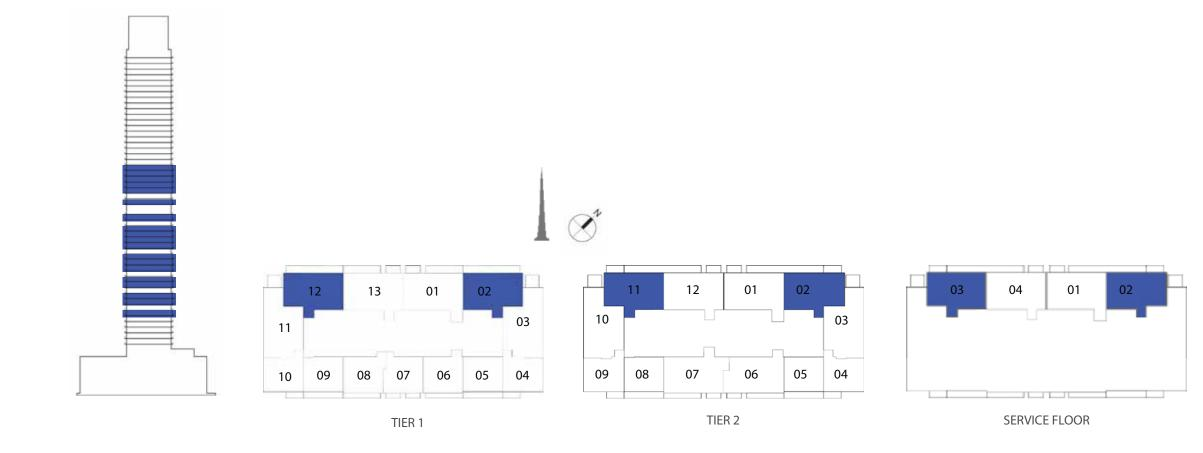




#### 2 BEDROOM

#### UNIT TYPE F WITH BALCONY

UNIT NUMBER	UNIT LOCATION	SUITE AREA	BALCONY AREA	UNIT AREA
TIER 1 - 02,12	07,09,10,12,13	82.03 SQ.M 882.96 SQ.FT	4.11 SQ.M 44.24 SQ.FT	86.14 SQ.M 927.20 SQ.FT
TIER 2 - 02,11	15-17, 19-22, 24, 26 & 28-32	82.64 SQ.M 889.53 SQ.FT	4.11 SQ.M 44.24 SQ.FT	86.75 SQ.M 933.77 SQ.FT
SERVICE FLOOR - 02,03	25	82.64 SQ.M 889.53 SQ.FT	4.11 SQ.M 44.24 SQ.FT	86.75 SQ.M 933.77 SQ.FT



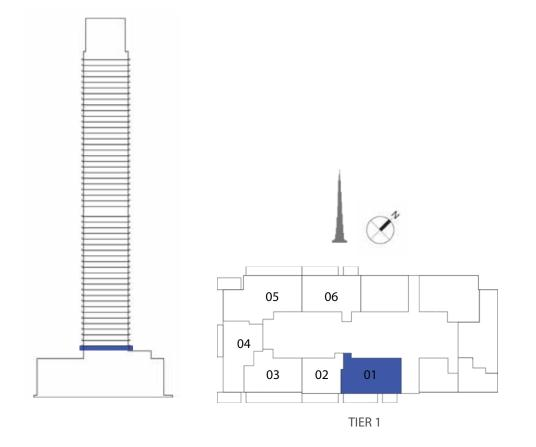




### 2 BEDROOM

#### UNIT TYPE G WITH GARDEN

UNIT NUMBER	UNIT LOCATION	SUITE AREA	GARDEN AREA	UNIT AREA
TIER 1 - 01	01	80.78 SQ.M 869.51 SQ.FT	17.92 SQ.M 192.89 SQ.FT	97.70 SQ.M 1,062.40 SQ.FT



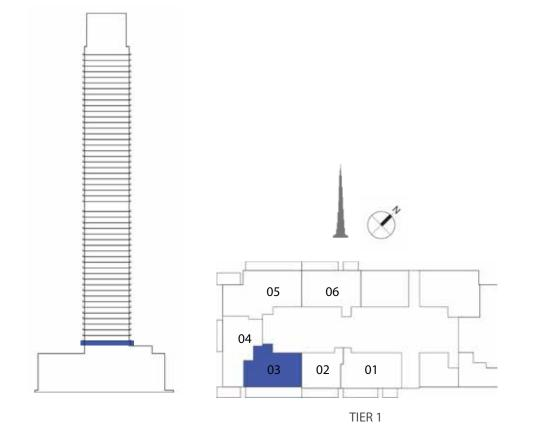




### 2 BEDROOM

#### UNIT TYPE H WITH GARDEN

UNIT NUMBER	UNIT LOCATION	SUITE AREA	GARDEN AREA	UNIT AREA
TIER 1 - 03	01	79.73 SQ.M 858.21 SQ.FT	19.36 SQ.M 208.39 SQ.FT	99.09 SQ.M 1,066.60 SQ.FT



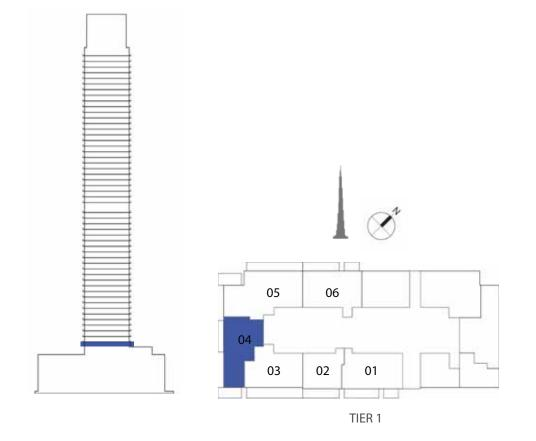




### 2 BEDROOM

#### UNIT TYPE I WITH GARDEN

UNIT NUMBER	UNIT LOCATION	SUITE AREA	GARDEN AREA	UNIT AREA
TIER 1 - 04	01	79.98 SQ.M 860.90 SQ.FT	18.23 SQ.M 196.23 SQ.FT	98.21 SQ.M 1,057.13 SQ.FT



FLOORPLAN 1. All dimensions are in imperial and metric, and measured from finish to finish excluding construction tolerances. 2. All materials, dimensions, and drawings are approximate only. 3. Information is subject to change without notice, at developer's absolute discretion. 4. Actual area may vary from the stated area. 5. Drawings not to scale. 6. All images used are for illustrative purposes only and do not represent the actual size, features, specifications, fittings, and furnishings. 7. The developer reserves the right to make revisions / alterations, at it's absolute discretion, without any liability whatsoever.

-

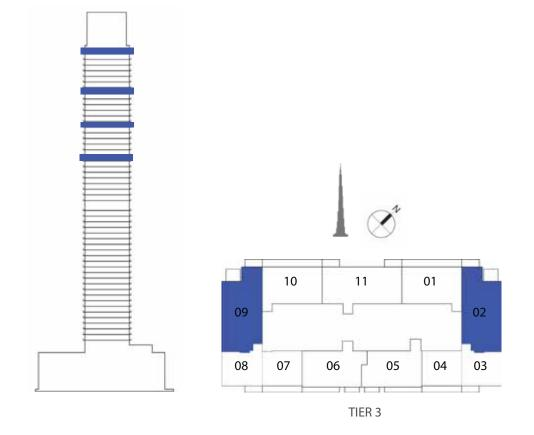


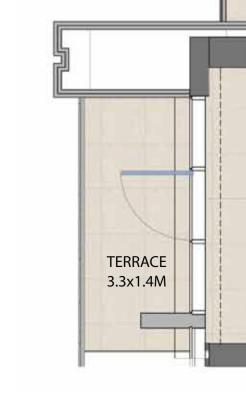


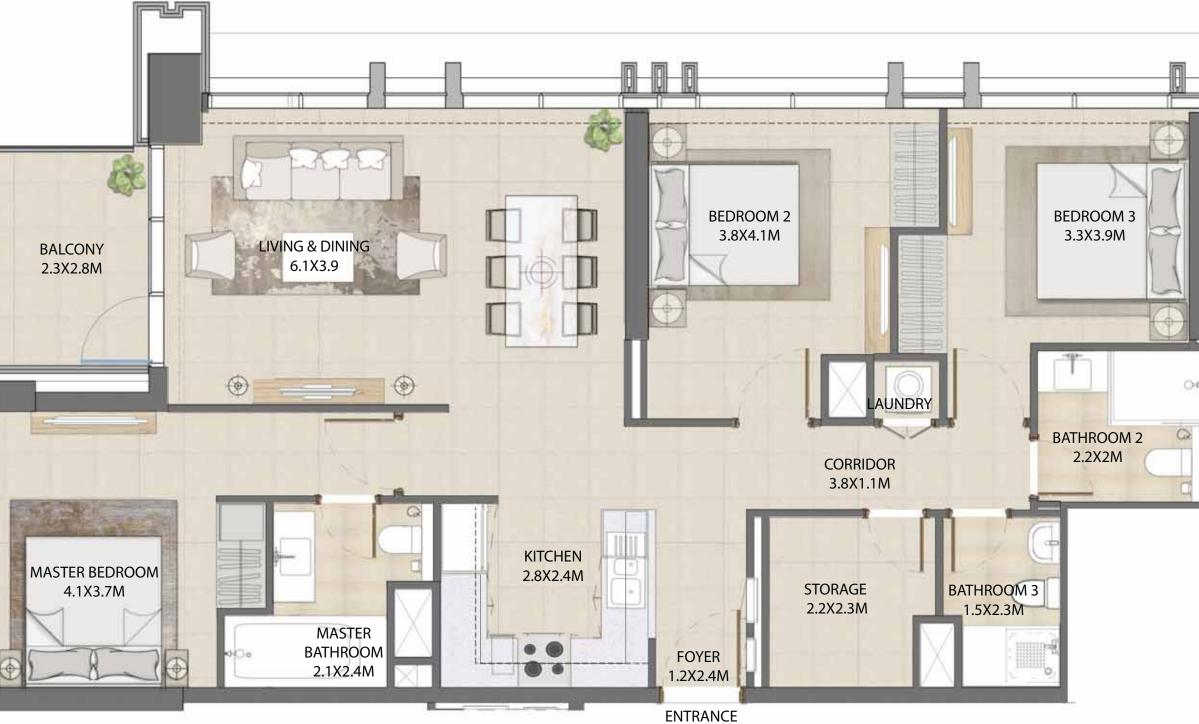
### 3 BEDROOM

#### UNIT TYPE A WITH TERRACE

UNIT NUMBER	UNIT LOCATION	SUITE AREA	TERRACE AREA	UNIT AREA
TIER 3 - 02 & 09	33,39,45,52	115.02 SQ.M 1,238.06 SQ.FT	11.76 SQ.M 126.58 SQ.FT	126.78 SQ.M 1,364.64 SQ.FT







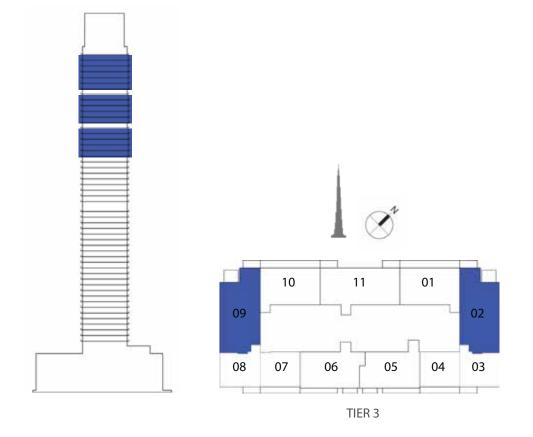




### 3 BEDROOM

#### UNIT TYPE A WITH BALCONY

UNIT NUMBER	UNIT LOCATION	SUITE AREA	BALCONY AREA	UNIT AREA
TIER 3 - 02 & 09	34-38, 40-44 & 46-51	115.02 SQ.M 1,238.06 SQ.FT	6.86 SQ.M 73.84 SQ.FT	121.88 SQ.M 1,311.90 SQ.FT





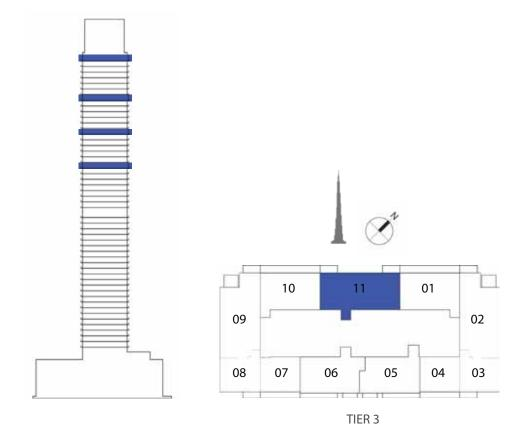




### 3 BEDROOM

#### UNIT TYPE B WITH TERRACE

UNIT NUMBER	UNIT LOCATION	SUITE AREA	TERRACE AREA	UNIT AREA
TIER 3 - 11	33,39,45,52	117.34 SQ.M 1,263.04 SQ.FT	9.80 SQ.M 105.49 SQ.FT	127.14 SQ.M 1,368.53 SQ.FT



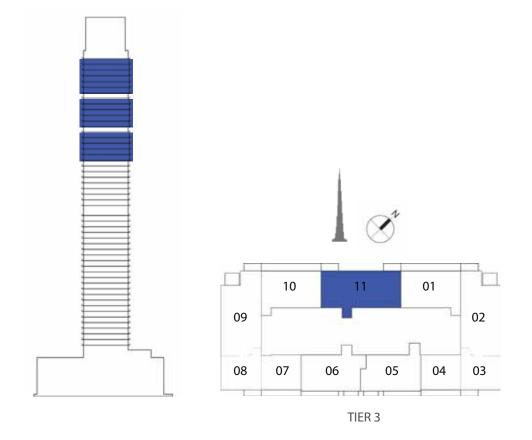




### 3 BEDROOM

UNIT TYPE B WITH BALCONY

UNIT NUMBER	UNIT LOCATION	SUITE AREA	BALCONY AREA	UNIT AREA
TIER 3 - 11	34-38, 40-44 & 46-51	117.34 SQ.M 1,263.04 SQ.FT	8.22 SQ.M 88.48 SQ.FT	125.56 SQ.M 1,351.52 SQ.FT



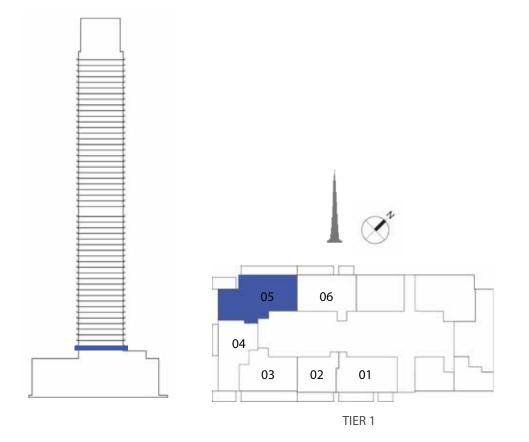


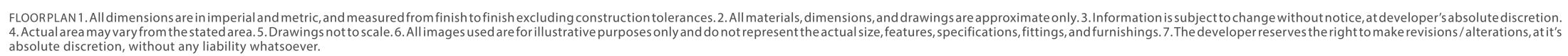


### 3 BEDROOM

#### UNIT TYPE C WITH GARDEN

UNIT NUMBER	UNIT LOCATION	SUITE AREA	BALCONY AREA	UNIT AREA
TIER 3 - 05	01	121.39 SQ.M 1,306.63 SQ.FT	35.15 SQ.M 378.35 SQ.FT	156.54 SQ.M 1,684.98 SQ.FT









#### 1 BEDROOM

#### UNIT TYPE A1 WITH TERRACE

UNIT NUMBER	UNIT LOCATION	SUITE AREA	TERRACE AREA	UNIT AREA		UNIT NUMBER	UNIT LOCATION	SUITE AREA	TERRACE AREA	UNIT AREA	UNIT NUMBER	UNIT LOCATION	SUITE AREA	BALCONY AREA	UNIT AREA
TIER 1 - 04 & 10	02-06, 08 & 11	55.16 SQ.M 593.74 SQ.FT	4.13 SQ.M 44.45 SQ.FT	59.29 SQ.M 638.19 SQ.FT	_	TIER 1 - 06	07,09,10,12,13	56.26SQ.M 605.58 SQ.FT	2.86 SQ.M 30.78 SQ.FT	59.12 SQ.M 636.36 SQ.FT	TIER 1 - 02	01	55.73 SQ.M 599.87 SQ.FT	17.92 SQ.M 192.89 SQ.FT	73.65 SQ.M 792.76 SQ.FT
TIER 2 - 04 & 09	14,18,23,27	55.16 SQ.M 593.74 SQ.FT	4.13 SQ.M 44.45 SQ.FT	59.29 SQ.M 638.19 SQ.FT											
TIER 3 - 03 & 08	33,39,45,52	55.94 SQ.M 591.37 SQ.FT	4.39 SQ.M 47.25 SQ.FT	59.33 SQ.M 638.62 SQ.FT	-										

#### 1 BEDROOM

#### UNIT TYPE A1 WITH BALCONY

UNIT NUMBER	UNIT LOCATION	SUITE AREA	BALCONY AREA	UNIT AREA		UNIT NUMBER	UNIT LOCATION	SUITE AREA	TERRACE AREA	UNIT AREA		UNIT NUMBER	UNIT LOCATION	SUITE AREA	TERRACE AREA	UNIT AREA
TIER 1 - 04 & 10	07,09,10,12,13	55.16 SQ.M 593.74 SQ.FT	3.68 SQ.M 39.61 SQ.FT	58.84 SQ.M 633.35 SQ.FT	-	TIER 1 - 08	02-06, 08 & 11	55.74SQ.M 599.98 SQ.FT	7.09 SQ.M 76.32SQ.FT	62.83 SQ.M 676.30 SQ.FT	_	TIER 1 - 07	02-13	53.54 SQ.M 576.30 SQ.FT	5.94 SQ.M 63.94 SQ.FT	59.48 SQ.M 640.24 SQ.FT
TIER 2 - 04 & 09	15-17, 19-22, 24 26 & 28-32	55.16 SQ.M 593.74 SQ.FT	3.68 SQ.M 39.61 SQ.FT	58.84 SQ.M 633.35 SQ.FT							-					
TIER 3 - 03 & 08	34-38, 40-44 46 & 51	54.94 SQ.M 591.37 SQ.FT	3.68 SQ.M 39.61 SQ.FT	58.62 SQ.M 630.98 SQ.FT	-											

FLOOR PLAN 1. All dimensions are in imperial and metric, and measured from finish to finish excluding construction tolerances. 2. All materials, dimensions, and drawings are approximate only. 3. Information is subject to change without notice, at developer's absolute discretion. 4. Actual area may vary from the stated area. 5. Drawings not to scale. 6. All images used are for illustrative purposes only and do not represent the actual size, features, specifications, fittings, and furnishings. 7. The developer reserves the right to make revisions / alterations, at it's absolute discretion, without any liability whatsoever.

#### UNIT TYPE B1 WITH TERRACE

### 1 BEDROOM

#### UNIT TYPE A2 WITH BALCONY

#### 1 BEDROOM

#### UNIT TYPE B1 WITH GARDEN

### 1 BEDROOM

### 1 BEDROOM

#### UNIT TYPE B2 WITH BALCONY



### 1 BEDROOM

#### UNIT TYPE B3 WITH BALCONY

UNIT NUMBER	UNIT LOCATION	SUITE AREA	BALCONY AREA	UNIT AREA		UNIT NUMBER	UNIT LOCATION	SUITE AREA	TERRACE AREA	UNIT AREA	UNIT NUMBER	UNIT LOCATION	SUITE AREA	BALCONY AREA	UNIT AREA
TIER 1 - 05 & 09	07,09,10,12,13	50.49 SQ.M 543.47 SQ.FT	3.55 SQ.M 38.21 SQ.FT	54.04 SQ.M 581.68 SQ.FT	_	TIER 1 - 06	02-06, 08 & 11	56.26 SQ.M 605.58 SQ.FT	7.09 SQ.M 76.32 SQ.FT	63.35 SQ.M 681.90 SQ.FT	TIER 1 - 08	07,09,10,12,13	55.74 SQ.M 599.98 SQ.FT	2.86 SQ.M 30.78 SQ.FT	58.60 SQ.M 630.76 SQ.FT
TIER 2 - 05 & 08	15-17, 19-22, 24 26 & 28-32	51.25 SQ.M 551.65 SQ.FT	3.55 SQ.M 38.21 SQ.FT	54.80 SQ.M 589.86 SQ.FT	_										
TIER 3 - 04 & 07	34-38, 40-44 46 & 51	51.50 SQ.M 554.34 SQ.FT	3.55 SQ.M 38.21 SQ.FT	55.05 SQ.M 592.55 SQ.FT	_										

### 1 BEDROOM

#### UNIT TYPE B3 WITH TERRACE

 UNIT NUMBER	UNIT LOCATION	SUITE AREA	TERRACE AREA	UNIT AREA
TIER 1 - 05 & 09	02-06, 08 & 11	50.49 SQ.M 543.47 SQ.FT	8.88 SQ.M 95.58 SQ.FT	59.37 SQ.M 639.05 SQ.FT
TIER 2 - 05 & 08	14,18,23,27	51.25 SQ.M 551.65 SQ.FT	8.88 SQ.M 95.58 SQ.FT	60.13 SQ.M 647.23 SQ.FT
 TIER 3 - 04 & 07	33,39,45,52	51.50 SQ.M 554.34 SQ.FT	9.14 SQ.M 98.38 SQ.FT	60.64 SQ.M 652.72 SQ.FT

FLOOR PLAN 1. All dimensions are in imperial and metric, and measured from finish to finish excluding construction tolerances. 2. All materials, dimensions, and drawings are approximate only. 3. Information is subject to change without notice, at developer's absolute discretion. 4. Actual area may vary from the stated area. 5. Drawings not to scale. 6. All images used are for illustrative purposes only and do not represent the actual size, features, specifications, fittings, and furnishings. 7. The developer reserves the right to make revisions / alterations, at it's absolute discretion, without any liability whatsoever.

### 1 BEDROOM

### 1 BEDROOM

#### UNIT TYPE A2 WITH TERRACE

#### UNIT TYPE B1 WITH BALCONY



EA ).M Q.FT

#### 2 BEDROOM

#### UNIT TYPE A WITH BALCONY

#### UNIT LOCATION **UNIT NUMBER** SUITE AREA BALCONY AREA **UNIT AREA** UNIT NUMBER UNIT LOCATION 89.62 SQ.M 6.86 SQ.M 96.48 SQ.M TIER 1 - 03 & 11 TIER 3 - 01 & 10 33,39,45,52 02-13 73.84 SQ.FT 1,038.50 SQ.FT 964.66 SQ.FT 89.62 SQ.M 6.86 SQ.M 96.48 SQ.M TIER 2 - 03 & 10 14-24 & 26- 32 964.66 SQ.FT 73.84 SQ.FT 1,038.50 SQ.FT

### 2 BEDROOM

#### UNIT TYPE B2 WITH TERRACE

UNIT NUMBER	UNIT LOCATION	SUITE AREA	TERRACE AREA	UNIT AREA	UN	NIT NUMBER	UNIT LOCATION	SUITE AREA	BALCONY AREA	UNIT AREA		UNIT NUMBER	UNIT LOCATION	SUITE AREA	TERRACE AREA	UNIT AREA
TIER 1 - 01	02-06, 08 & 11	86.26 SQ.M 928.49 SQ.FT	13.76 SQ.M 148.11 SQ.FT	100.02 SQ.M 1,076.60 SQ.FT	1	TIER 1 - 01	07,09,10,12,13	86.26 SQ.M 928.49 SQ.FT	8.07 SQ.M 86.86 SQ.FT	94.33 SQ.M 1,015.35 SQ.FT		TIER 2 - 06	14,18,23,27	82.68 SQ.M 853.79 SQ.FT	10.06 SQ.M 108.28 SQ.FT	92.74 SQ.M 998.24 SQ.FT
TIER 2 - 01	14,18,23,27	86.28 SQ.M 928.71 SQ.FT	13.76 SQ.M 148.11 SQ.FT	100.04 SQ.M 1,76.82 SQ.FT	1	TIER 2 - 01	15-17, 19-22, 24, 25,26 28-32	86.28 SQ.M 928.71 SQ.FT	8.07 SQ.M 86.86 SQ.FT	94.35 SQ.M 1,015.57 SQ.FT	-	TIER 3 - 05	33,39,45,52	83.14 SQ.M 894.91 SQ.FT	10.36 SQ.M 111.51 SQ.FT	93.50 SQ.M 1,006.42 SQ.FT

FLOOR PLAN 1. All dimensions are in imperial and metric, and measured from finish to finish excluding construction tolerances. 2. All materials, dimensions, and drawings are approximate only. 3. Information is subject to change without notice, at developer's absolute discretion. 4. Actual area may vary from the stated area. 5. Drawings not to scale. 6. All images used are for illustrative purposes only and do not represent the actual size, features, specifications, fittings, and furnishings. 7. The developer reserves the right to make revisions / alterations, at it's absolute discretion, without any liability whatsoever.

### 2 BEDROOM

#### 2 BEDROOM

#### UNIT TYPE B1 WITH TERRACE

#### UNIT TYPE B1 WITH BALCONY

١	SUITE AREA	TERRACE AREA	UNIT AREA	UNIT NUM	BER	UNIT LOCATION	SUITE AREA	BALCONY AREA	UNIT AREA
	85.71 SQ.M 922.57 SQ.FT	15.58 SQ.M 167.70 SQ.FT	101.29 SQ.M 1,090.27 SQ.FT	TIER 3 - 01 8	& 10	34-38, 40-44 46-51	85.71 SQ.M 922.57 SQ.FT	3.96 SQ.M 42.63 SQ.FT	89.67 SQ.M 965.20 SQ.FT

### 2 BEDROOM

## 2 BEDROOM

#### UNIT TYPE B2 WITH BALCONY

#### UNIT TYPE C WITH TERRACE



#### 2 BEDROOM

#### UNIT TYPE C WITH BALCONY

UNIT NUMBER	UNIT LOCATION	SUITE AREA	BALCONY AREA	UNIT AREA	UNIT NUMBER	UNIT LOCATION	SUITE AREA	TERRACE AREA	UNIT AREA	UNIT NUMBER	UNIT LOCATION	SUITE AREA	BALCONY AREA	UNIT AREA
TIER 2 - 06	15-17, 19-22, 24 26 & 28-32	82.68 SQ.M 889.96 SQ.FT	5.83 SQ.M 62.75 SQ.FT	88.51 SQ.M 952.71 SQ.FT	TIER 2 - 07	14,18,23,27	86.63 SQ.M 932.48 SQ.FT	10.06 SQ.M 108.28 SQ.FT	96.69 SQ.M 1,040.76 SQ.FT	TIER 2 - 07	15-17, 19-22, 24 26 & 28-32	86.63 SQ.M 932.48 SQ.FT	5.83 SQ.M 62.75 SQ.FT	92.46 SQ.M 995.23 SQ.FT
TIER 3 - 05	34-38, 40-44 & 46-51	83.14 SQ.M 894.91 SQ.FT	5.83 SQ.M 62.75 SQ.FT	88.97 SQ.M 957.66 SQ.FT	TIER 3 - 06	33,39,45,52	87.19 SQ.M 938.51 SQ.FT	10.36 SQ.M 111.51 SQ.FT	97.55 SQ.M 1,050.02 SQ.FT	TIER 3 - 06	34-38, 40-44 & 46-51	87.19 SQ.M 938.51 SQ.FT	5.83 SQ.M 62.75 SQ.FT	93.02 SQ.M 1,001.26 SQ.FT

#### 2 BEDROOM

#### UNIT TYPE E WITH TERRACE

UNIT NUMBER	UNIT LOCATION	SUITE AREA	TERRACE AREA	UNIT AREA	UNIT NUMBER	UNIT LOCATION	SUITE AREA	BALCONY AREA	UNIT AREA	UNIT NUMBER	UNIT LOCATION	SUITE AREA	TERRACE AREA	UNIT AREA
TIER 1 - 13	02-06, 08 & 11	86.33 SQ.M 929.25 SQ.FT	13.76 SQ.M 148.11 SQ.FT	100.09 SQ.M 1,077.36 SQ.FT	TIER 1 - 13	07,09,10,12,13	86.33 SQ.M 929.25 SQ.FT	8.07 SQ.M 86.86 SQ.FT	94.40 SQ.M 1,016.11 SQ.FT	TIER 1 - 06	01	86.33 SQ.M 929.25 SQ.FT	16.66 SQ.M 179.33 SQ.FT	102.99 SQ.M 1,108.58 SQ.FT
TIER 2 - 12	14,18,23,27	86.42 SQ.M 930.22 SQ.FT	13.76 SQ.M 148.11 SQ.FT	100.18 SQ.M 1,078.33 SQ.FT	TIER 2 - 12	15-17, 19-22, 24, 26 & 28-32	86.42 SQ.M 930.22 SQ.FT	8.07 SQ.M 86.86 SQ.FT	94.49 SQ.M 1,017.08 SQ.FT					
						25	86.42 SQ.M	8.07 SQ.M	94.49 SQ.M					

930.22 SQ.FT

86.86 SQ.FT

1,017.08 SQ.FT

FLOOR PLAN 1. All dimensions are in imperial and metric, and measured from finish to finish excluding construction tolerances. 2. All materials, dimensions, and drawings are approximate only. 3. Information is subject to change without notice, at developer's absolute discretion. 4. Actual area may vary from the stated area. 5. Drawings not to scale. 6. All images used are for illustrative purposes only and do not represent the actual size, features, specifications, fittings, and furnishings. 7. The developer reserves the right to make revisions / alterations, at it's absolute discretion, without any liability whatsoever.

25

SERVICE FLOOR - 04

### 2 BEDROOM

#### 2 BEDROOM

#### UNIT TYPE D WITH TERRACE

#### UNIT TYPE D WITH BALCONY

### 2 BEDROOM

#### 2 BEDROOM

#### UNIT TYPE E WITH BALCONY

#### UNIT TYPE E WITH GARDEN



#### 2 BEDROOM

#### UNIT TYPE F WITH TERRACE

#### TERRACE AREA **UNIT NUMBER** UNIT LOCATION SUITE AREA **UNIT AREA** UNIT NUMBER UNIT LOCATION 82.03 SQ.M 14.67 SQ.M 96.70 SQ.M TIER 1 - 02,12 02-06, 08 & 11 TIER 1 - 02,12 07,09,10,12,13 157.91 SQ.FT 882.96 SQ.FT 1,040.87 SQ.FT 15-17, 19-22, 24, 14.67 SQ.M 97.31 SQ.M 82.64 SQ.M TIER 2 - 02,11 TIER 2 - 02,11 14,18,23,27 889.53 SQ.FT 157.91 SQ.FT 1,047.44 SQ.FT 26 & 28-32 SERVICE FLOOR - 02,03 25

## 2 BEDROOM

#### UNIT TYPE H WITH GARDEN

#### UNIT LOCATION **UNIT NUMBER** SUITE AREA GARDEN AREA **UNIT AREA** UNIT NUMBER UNIT LOCATION 79.73 SQ.M 19.36 SQ.M 99.09 SQ.M 01 TIER 1 - 03 TIER 1 - 04 01 858.21 SQ.FT 208.39 SQ.FT 1,066.60 SQ.FT

FLOOR PLAN 1. All dimensions are in imperial and metric, and measured from finish to finish excluding construction tolerances. 2. All materials, dimensions, and drawings are approximate only. 3. Information is subject to change without notice, at developer's absolute discretion. 4. Actual area may vary from the stated area. 5. Drawings not to scale. 6. All images used are for illustrative purposes only and do not represent the actual size, features, specifications, fittings, and furnishings. 7. The developer reserves the right to make revisions / alterations, at it's absolute discretion, without any liability whatsoever.

### 2 BEDROOM

#### 2 BEDROOM

#### UNIT TYPE F WITH BALCONY

#### UNIT TYPE G WITH GARDEN

SUITE AREA	BALCONY AREA	UNIT AREA	UNIT NUMBER	UNIT LOCATION	SUITE AREA	GARDEN AREA	UNIT AREA
82.03 SQ.M 882.96 SQ.FT	4.11 SQ.M 44.24 SQ.FT	86.14 SQ.M 927.20 SQ.FT	TIER 1 - 07	01	80.78 SQ.M 869.51 SQ.FT	17.92 SQ.M 192.89 SQ.FT	98.70 SQ.M 1,062.40 SQ.FT
82.64 SQ.M 889.53 SQ.FT	4.11 SQ.M 44.24 SQ.FT	86.75 SQ.M 933.77 SQ.FT					
82.64 SQ.M 889.53 SQ.FT	4.11 SQ.M 44.24 SQ.FT	86.75 SQ.M 933.77 SQ.FT					

### 2 BEDROOM

#### UNIT TYPE I WITH GARDEN

SUITE AREA	GARDEN AREA	UNIT AREA
79.98 SQ.M	18.23 SQ.M	98.21 SQ.M
860.90 SQ.FT	196.23 SQ.FT	1,057.13 SQ.FT



#### 3 BEDROOM

#### UNIT TYPE A WITH TERRACE

UNIT NUMBER	UNIT LOCATION	SUITE AREA	TERRACE AREA	UNIT AREA	UNIT NUMBER	UNIT LOCATION	SUITE AREA	BALCONY AREA	UNIT AREA	UNIT NUMBER	UNIT LOCATION	SUITE AREA	TERRACE AREA	UNIT AREA
TIER 3 - 02 & 09	33,39,45,52	115.02 SQ.M 1,238.06 SQ.FT	11.76 SQ.M 126.58 SQ.FT	126.78 SQ.M 1,364.64 SQ.FT	TIER 3 - 02 & 09	34-38, 40-44 & 46-51	115.02 SQ.M 1,238.06 SQ.FT	6.86 SQ.M 73.84 SQ.FT	121.88 SQ.M 1,311.90 SQ.FT	TIER 3 - 11	33,39,45,52	117.34 SQ.M 1,263.04 SQ.FT	9.80 SQ.M 105.49 SQ.FT	127.14 SQ.M 1,368.53 SQ.FT

### 3 BEDROOM

#### UNIT TYPE B WITH BALCONY

UNIT NUMBER	UNIT LOCATION	SUITE AREA	BALCONY AREA	UNIT AREA		UNIT NUMBER	UNIT LOCATION	SUITE AREA	BALCONY AREA	UNIT AREA
TIER 3 - 11	34-38, 40-44 & 46-51	117.34 SQ.M 1,263.04 SQ.FT	8.22 SQ.M 88.48 SQ.FT	125.56 SQ.M 1,351.52 SQ.FT	· · ·	TIER 3 - 05	01	121.39 SQ.M 1,306.63 SQ.FT	35.15 SQ.M 378.35 SQ.FT	156.54 SQ.M 1,684.98 SQ.FT

FLOOR PLAN 1. All dimensions are in imperial and metric, and measured from finish to finish excluding construction tolerances. 2. All materials, dimensions, and drawings are approximate only. 3. Information is subject to change without notice, at developer's absolute discretion. 4. Actual area may vary from the stated area. 5. Drawings not to scale. 6. All images used are for illustrative purposes only and do not represent the actual size, features, specifications, fittings, and furnishings. 7. The developer reserves the right to make revisions / alterations, at it's absolute discretion, without any liability whatsoever.

#### 3 BEDROOM

#### 3 BEDROOM

#### UNIT TYPE A WITH BALCONY

#### UNIT TYPE B WITH TERRACE

### 3 BEDROOM

#### UNIT TYPE C WITH GARDEN



TYPICAL TIER	OVERALL LEVELS
PODIUM UNITS & AMENITIES	1
TIER 1	2 - 13
TIER 2	14 - 32
SERVICE FLOOR	25
TIER 3	33 - 52
OBSERVATION DECK	53

LEVELS WITH TERRACES	LEVELS WITH BALCONIES
1	
2, 3, 4, 5, 6, 8, 11	7, 9, 10, 12, 13
 14 10 22 27	15, 16, 17, 19, 20, 21, 22,
14, 18, 23, 27	24, 26, 28, 29, 30, 31, 32
	1
33, 39, 45, 52	34, 35, 36, 37, 38, 40, 41, 42,
00,00, 0,02	43, 44, 46, 47, 48, 49, 50, 51

